



1.3.2 Design and creation of high-quality visualizations of the main results.

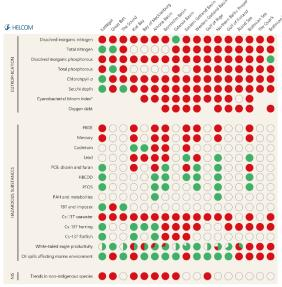
Summary figure of assessment of pressures and biodiversity

SUMMARY OF THE ASSESSMENT OF PRESSURES AND STATE FOR THE WHOLE BALTIC SEA



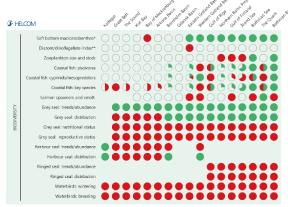
Core indicator overviews





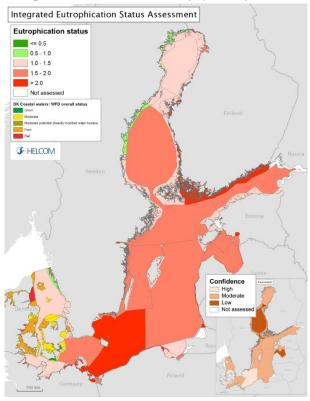
* Pre-core indicator agreed to be tested in this assessment

STATUS OF BIODIVERSITY CORE INDICATORS IN THE SUB-BASINS OF THE BALTIC SEA



* Core indicator agreed to be tested in this assessment
** Pre-core indicator agreed to be tested in this assessment

Integrated assessment map (eutrophication)



Baltic Sea Pressure Index and Baltic Sea Impact Index maps

